Children & Young People's Services Scrutiny Committee

16 November 2022

Performance Summary Report (key slides)

to the end of September 2022







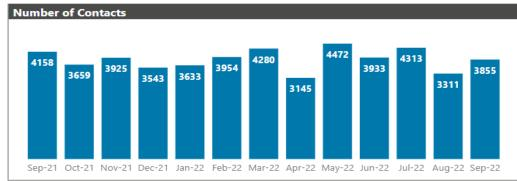


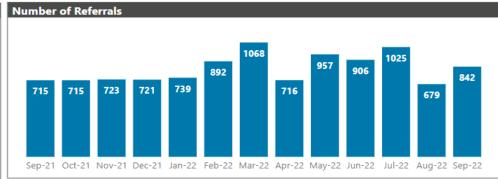




Contacts and Referrals

- Increases across both Contacts and Referrals in September 2022. Rate of Referrals
 2020/21 National 494, Statistical Neighbours 353, West Sussex 516
- Current rolling 12 months rate of referrals (Oct 21 to Sep 22) 562
- Conversion rate from Contact to Referral has increased to 22% (842/3855)
- Timeliness of Contacts in 3 days has increased to 93% (3566/3855)
- Referrals completed within 1 working day increased to 99%. (831/842)
- 206 children were re-referred to Children's Social Care (25%). Statistical Neighbours and England Re-Referrals 22% (20/21)



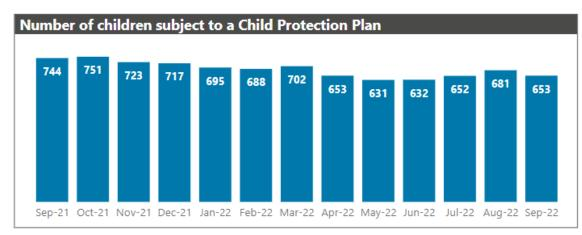


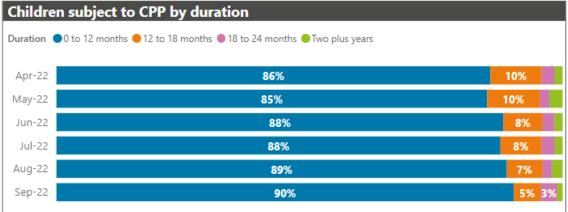




Child Protection (CP) Performance

- Decrease in CP numbers in Sept 2022 to **653**; 10% (63) have been on a plan for more than 12 months, with 3% (21 children) on a plan for 18 months to 2 years and 1% (7 children) for 2 years or more.
- West Sussex Rate per 10,000 = **36.8 Statistical Neighbours 31 and England 41 (20/21)**
- Initial Child Protection Conference (ICPC) timeliness 83% (65/78) SN 88% and England 83% (20/21)
- Review Child Protection Conference (RCPC) timeliness 92% (114/124) SN 92% and England 93%(20/21)
- CP Statutory visits **79%** (1112/1400)
- Rolling 12 months (Oct 21 to Sep 22), 862 children started on CPP of those 205 were for a second/subsequent time ever which is 24%, and 24 were for a second/subsequent time within 12 months which is 3%.









Children we Care for (CWCF)

- Increase in the number of children we care for at 868 for end September 2022
- West Sussex rate = 48.9 Statistical Neighbours 50 and England 67 (20/21)
- Increase in number of Children we Care for starting and ceasing in September 2022
- Children we Care for statutory visiting decreased to 85% (715/840)
- 97% (594/614) of Children we Care for have a care plan in place and 85% (214/252)have a Pathway Plan in place
- 95% (780/822) of Children we care for had all of their reviews completed in time during the last 12 months.
- Strengths and Difficulties Questionnaires (SDQs) The figure for CWCF with up-to date SDQs at end Sept is 221/431 = 51% (up from 50% last month).
- Initial Health Assessment (IHA) significant improvement in timeliness with 61% completed in time in Aug, compared to 34% in July.

